INTRODUCING LNG BRIDGE

The analytical solution that enables you to quantify, create & manage LNG portfolio value



Timera Energy Level 12 30 Crown Place London EC2A 4ES LNG Bridge has been developed using the extensive commercial LNG experience within our team

It is a versatile & proven solution deployed by a range of leading LNG companies

BRIDGE

C -

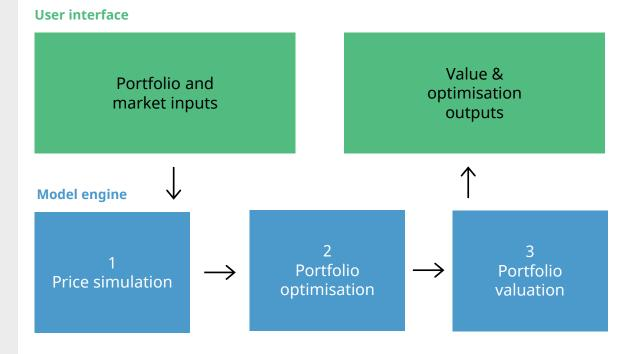
The construction & optimisation of LNG portfolios drives value creation. An effective portfolio model is the analytical 'engine room' behind portfolio value creation.

LNG Bridge empowers you with analysis that supports effective decision making and creates a competitive edge.

What is LNG Bridge?

- LNG Bridge is an LNG portfolio analysis model.
- It allows companies to quantify & manage the interdependent value of LNG assets within a portfolio.
- LNG Bridge is underpinned by a sophisticated price simulation & portfolio optimisation engine.
- It uses a 3 step process to optimise & quantify value against simulated market prices (see diagram).

LNG BRIDGE MODEL COMPONENTS



Timera Energy Introducing LNG Bridge

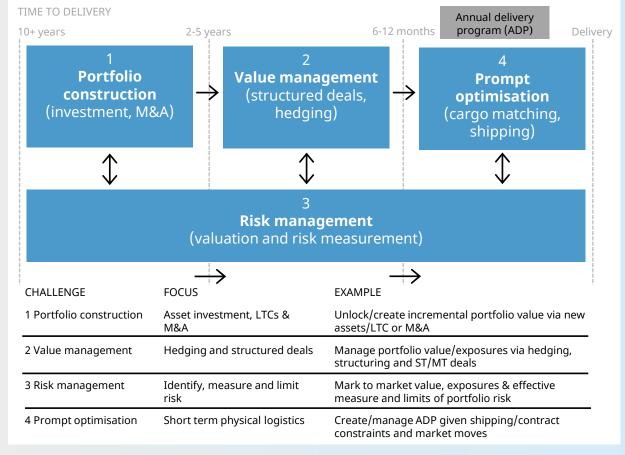
LNG Bridge is an analytical solution that informs decision making on portfolio construction, value management and optimisation. It also supports portfolio risk management.

LNG Bridge supports origination, trading, investment and risk teams to capture & manage LNG portfolio value.

What can I do with LNG Bridge?

LNG Bridge delivers analysis that supports you to:

- **1. Value** individual assets and combined portfolios
- 2. Originate and value new deals and structures
- **3. Invest** in new assets to enhance portfolio value
- 4. Identify portfolio optimisation opportunities
- **5. Manage** portfolio exposures e.g. P&L, hedging and risk

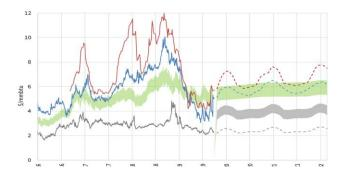


DEFINING AN LNG PORTFOLIO ANALYSIS SOLUTION

- LNG Bridge is built around a sophisticated but transparent Monte-Carlo price simulation engine.
- The model simulates hundreds of individual price paths capturing the unique 'regime' based pricing dynamics in the LNG market.
- For each price simulation, the model steps through a "rolling optimisation" (as prices change) to mimic real world decision making.
- The model then produces value & margin distributions (intrinsic & extrinsic), hedge value, risk metrics and a final cargo schedule.

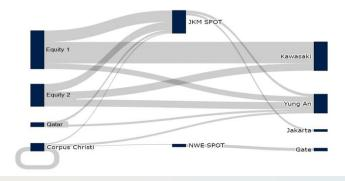
1. Price simulation

- Monte-Carlo simulation engine to model realistic spot & forward prices
- Capture of market regime shifts e.g. well supplied vs tight market dynamics
- Derived price curve logic to capture complex relationships e.g. netback pricing



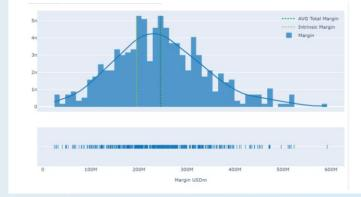
2. Portfolio optimisation

- Core optimisation problem solved as a Mixed Integer Program (sophisticated but common & transparent technique)
- Formulation captures key decision variables & constraints e.g. contract terms, vessel capacity/routing, port/canal constraints, market liquidity



3. Portfolio valuation

- Individual asset & portfolio value distributions, exposures, margins & P&L
- Operational outputs e.g. optimised cargo schedule, capacity utilisation
- Impact of changes e.g. SPA terms, shipping capacity, hedges



LNG Bridge has quickly evolved into an industry leading solution, employed across a broad range of LNG portfolios.

LNG Bridge is developed & supported by extensive LNG commercial experience within our team.

Who uses LNG Bridge?

Our client base is growing rapidly and includes:

- Oil & gas majors
- Large producers
- Utilities
- Commodity traders

Work with clients is underpinned by our first hand commercial expertise of LNG portfolios & markets.

HOW OUR CLIENTS ARE USING LNG BRIDGE

OIL MAJOR

Implementation as global portfolio valuation modelling solution to support value growth.

PORTFOLIO PLAYER

Commercial & risk team implementation to analyse value & risk of existing LNG portfolio & new deals.

PRODUCER

Implementation as global portfolio solution e.g. to analyse spot vs SPA sales strategy & sizing of vessel capacity.

UTILITY

Used to support valuation of large LNG portfolio to support binding bid.

TRADER

Supported valuation for acquisition of portfolio of European regas & SPA contracts.

THE LNG BRIDGE DASHBOARD

LNG Bridge User Interface dashboard view

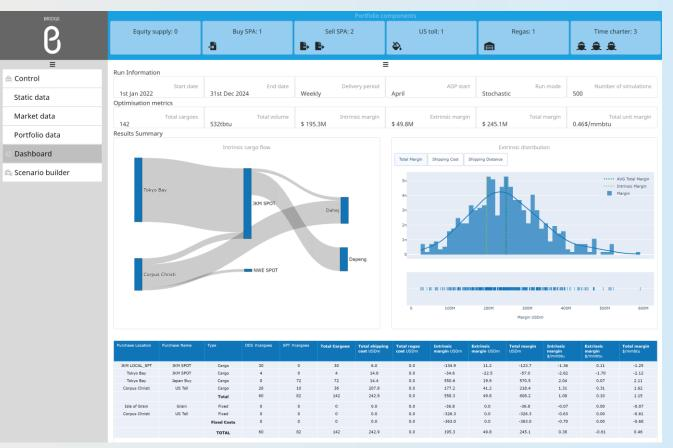
The user-friendly dashboard provides a transparent summary of analysis of portfolio components, optimised flows & margin capture.

What does LNG Bridge deliver?

- Realistic modelling of LNG market prices
- Individual asset & integrated portfolio value
- Optimised cargo flows & vessel utilisation
- Intrinsic & extrinsic valuations of flexibility
- Expected value & risk distributions / metrics

Some examples of analysis

- Value of deal cancellation or diversion rights
- Portfolio impact of an incremental SPA
- Benefits of adding regas to portfolio
- Balancing portfolio oil vs hub index exposures
- Defining shipping capacity requirements



LNG Bridge User Interface deal capture view

A key benefit of LNG Bridge is its ability to capture a broad range of contract structures, supply chain assets & logistical constraints.

It is also highly configurable, supporting rigorous deconstruction of complex portfolio exposures & flexibility.

What can I capture with LNG Bridge?

- Equity volumes
- Sale & Purchase Agreements
 Complex price formulas

Volume profiles & flexibility (e.g. cancellation & diversion rights)

- US tolling capacity
- Regas & storage capacity
- Own vessels & time charters
- Spot cargo trading & hedging

BRIDGE				Portfolio co	omponent	ts				
B	Equity supply: 0	Buy:	SPA: 1	Sell SPA: 2	۵.	US toll: 1	Rega	is: 1	Time cha	
Ξ				E						
Control						10.2				
tatic data	Available			MODEL ID	CPR_0					
larket data	NBP TTF			NAME		TTF Option				
ortfolio data	Select All	Deselect All		HEADER FIXED CONSTANT	0 USD					
Contract pricing	Update	Remove								
Contract pricing		Remove		PRICE OPTIONALITY	MIN		MAX		COLLAR	
Equity				NUMBER OF INDICES		тwo	•	THREE		
SPA				PRICE INDEX 1				PRICE INDE		
US toll			NUMBER OF COMPONENTS	ONE 💿	TWO		NUMBER OF COMPONENTS	ONE	тwo	
Regas				COMPONENT 1				COMPONEN	τ1	
			PRICE SERIES	Brent		*	PRICE SERIES	TTF		
Time charter			WEIGHTING	100		96	WEIGHTING	100		%
Other cashflow			AVERAGE	3		MONTHS	AVERAGE	1		MONTH
ashboard			LAG	0		MONTHS	LAG	0		MONTH
cenario builder			RESET FREQUENCY	1		MONTHS	RESET FREQUENCY	1		MONTH
			START MONTH	1		MONTH	START MONTH	1		MONTH
							CONVERT TO TRADE CCY			
							CONVERT TO MMBTU	~		
							S-CURVE?			
			FIXED CONSTANT	0		CCY/UNIT	FIXED CONSTANT	0.01		CCY/UN
			SLOPE	11		96	SLOPE	98.4		%
			Ad	d		Upc	late		Cancel	
		Equity supply Sales and purchase agreement US toll Regas capacity								
				Time c						
				Other c						

Technical, implementation & support

- LNG Bridge is an auto-scaling application, with the capacity to run both in physical and virtual environments.
- Timera offers an implementation service that is flexible, efficient & collaborative, customising LNG Bridge to provide you with an effective portfolio analysis solution.
- Our ongoing support service includes model updates and technical support.
- It also covers access to the extensive commercial gas & LNG market expertise within our team.

Contact details

Olly Spinks	olly.spinks@timera-energy.com					
Managing Director	+44 (0) 7525 724 461					

David Duncan	david.duncan@timera-energy.com
Director	+44 (0) 7925 929 160

Timera Energy Address: L12, 30 Crown Pl, London, EC2A 4ES, UK Tel: +44 (0) 20 7965 4541

Timera clients include

Specialist energy consultancy

Focus on LNG and European gas & power markets

Extensive industry expertise

Practical knowledge from senior industry roles

Pragmatic commercial focus

Covering investment, value monetisation & market analysis

Strong client base

Leading energy companies (e.g. producers, utilities, traders, funds)

Leading industry blog

20,000+ regular readers, publications, conferences



